

Activation of Hydrogen and Hydrogenation Catalysis by a Borenium Cation

Jeffrey M. Farrell, Jillian A. Hatnean, and Douglas W. Stephan*

Department of Chemistry, University of Toronto, 80 St. George Street, Toronto, Ontario, Canada M5S 3H6

Supporting Information

ABSTRACT: The readily prepared borenium salt $[(IiPr_2)(BC_8H_{14})][B(C_6F_5)_4]$ (2) $[IiPr_2 = C_3H_2(NiPr)_2]$ is shown to activate H₂ heterolytically in the presence of tBu_3P . Compound 2 also acts as a catalyst for the metal-free hydrogenation of imines and enamines at room temperature.

The addition of H_2 to unsaturated molecules is without question the most used transformation in chemical industry.¹ This process must be facilitated by a catalyst. Despite the fact that both heterogeneous and homogeneous hydrogenation catalysts are firmly established technologies, research continues to uncover new ways to effect this important reaction. For example, recent efforts from several research groups² have exploited iron catalysts, while Harder and coworkers³ have utilized calcium complexes for hydrogenation catalysis. In addition, we⁴ and others⁵ have focused on maingroup catalysts derived from "frustrated Lewis pairs" (FLPs) for metal-free hydrogenations. While the latter discovery has provided an unprecedented role for main-group chemistry in hydrogenation catalysis, all of the FLP hydrogenation catalysts known to date require neutral boron species with highly electron-withdrawing fluorinated substituents.^{4a} The presence of such electron-withdrawing substituents deters hydride delivery and thus slows the catalysis. In addition, synthetic challenges associated with such air- and moisture-sensitive boranes preclude facile access to families of catalysts for process optimization and selectivity control.

A lesser studied, but important, class of boron-based Lewis acids are borenium cations.⁶ Considerable electrophilicity is imparted to these boron species by their cationic charge. Nevertheless, a number of research groups^{6c,7} have shown that borenium cations can be readily stabilized by a variety of bulky or electron-donating substituents. A number of these compounds have been exploited as electrophiles in aromatic and aliphatic borylations and borylations of arylsilane $s,^{7a,d,e,n-p,8}$ and a recent report from Curran, Lacôte, Vedejs, and co-workers describes the borenium ion-catalyzed hydroboration of alkenes.⁹ Chiral oxazaborolidinium ions have also been extensively studied in enantioselective catalysis.¹⁰ A number of borenium cations have been prepared from Nheterocyclic carbene (NHC)-borane adducts.¹¹ Also, NHCborane adducts have been demonstrated to be potent reductants.¹² Thus, while NHC-borenium cations are electrophilic, the corresponding NHC-borane adducts are effective hydride donors. These complementary features augur well for the potential of borenium cation-based FLP hydrogenation catalysts. In this work, a carbene-stabilized borenium cation derived from the ubiquitous borane reagent 9-borabicyclo[3.3.1]nonane (9-BBN) has been prepared and shown to effect the stoichiometric heterolytic activation of H_2 in combination with a bulky base. Moreover, this borenium cation-based FLP has been demonstrated to be a highly effective and functional-group-tolerant catalyst for the rapid hydrogenation of imines and enamines at room temperature.

The NHC adduct of 9-BBN, $(IiPr_2)(HBC_8H_{14})$ (1) $[IiPr_2 = C_3H_2(NiPr)_2]$, was readily prepared via the stoichiometric combination of 1,3-diisopropylimidazol-2-ylidene and 9-BBN dimer in toluene at room temperature and recrystallized in 76% yield. While a B–H resonance was not observed at room temperature in the ¹H NMR spectrum of 1, the ¹¹B NMR spectrum showed a doublet resonance at -16.64 ppm (¹J_{BH} = 80 Hz). The formulation of 1 as a pseudotetrahedral molecule was confirmed by X-ray crystallography (Figure 1a).

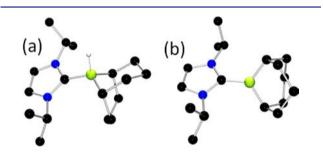
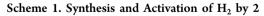
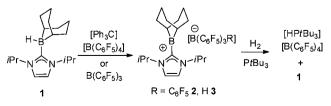


Figure 1. POV-ray drawings of (a) **1** and (b) the cation of **2** (C, black; N, blue; B, yellow-green; H, gray). H atoms except for BH have been omitted for clarity.

Compound 1 reacted with $[Ph_3C][B(C_6F_5)_4]$ in toluene to give the borenium salt $[(IiPr_2)(BC_8H_{14})][B(C_6F_5)_4]$ (2) (Scheme 1). Recrystallization from chlorobenzene of 2 afforded





Received: August 10, 2012 Published: August 29, 2012

ACS Publications © 2012 American Chemical Society

an 81% yield of 2·0.66 C_6H_5Cl , which showed the expected ¹¹B and ¹⁹F NMR resonances for the $[B(C_6F_5)_4]^-$ anion. In addition, the ¹¹B NMR spectrum also showed a broad resonance at 83.8 ppm, consistent with the generation of a borenium center.^{7m} The crystallographic data for 2 (Figure 1b) confirmed a trigonal-planar geometry with a $B-C_{\rm NHC}$ bond length of 1.580(3) Å, analogous to the value of 1.579(7) Å for $[(C_6H_2Me_3)_2B(IMe_2)][OTf]$ as reported by Matsumoto and Gabbai.^{7f}

An alternative strategy for obtaining the same cation was derived from the reaction of 1 with $B(C_6F_5)_3$.¹³ This afforded the salt $[(IiPr_2)(BC_8H_{14})][HB(C_6F_5)_3]$ (3) (Scheme 1), which is directly analogous to 2, as evidenced by ¹H, ¹¹B, and ¹⁹F NMR spectroscopy. The formation of 3 illustrates the considerably higher hydridicity of 1 relative to $[HB(C_6F_5)_3]^-$; alternatively, viewed in terms of Lewis acidity, $B(C_6F_5)_3$ is a stronger Lewis acid than the borenium cations in 2 and 3.

The combination of Lewis acid 2 with the Lewis base tBu_3P or H₂ independently showed no evidence of reaction as determined by multinuclear NMR spectroscopy. Nonetheless, exposure of $2/tBu_3P$ to H₂ (4 atm) at room temperature for 48 h revealed the formation of 1 and the generation of the known salt $[tBu_3PH][B(C_6F_5)_4]$ in 68% yield, as evidenced by ¹H, ¹¹B, ¹⁹F, and ³¹P NMR spectroscopy (Scheme 1). The analogous experiment with D₂ afforded the corresponding deuterium splitting products. A 1:1:1 triplet resonance was observed in the ³¹P NMR spectrum at 59.8 ppm with P–D coupling of 66 Hz, while a broad resonance at -16.90 ppm was seen in the ¹¹B NMR spectrum. These observations confirmed that the borenium cation and phosphine acted in concert to effect the FLP heterolytic activation of H_2 and D_{2} , respectively. On the other hand, treatment of PhCH=NtBu with [tBu₃PH][B- $(C_6F_5)_4$] and 1 resulted in stoichiometric conversion to the corresponding amine and the generation of tBu_3P and 2_t as evidenced by NMR spectroscopy.

The above stoichiometric reactions in which H₂ is activated and subsequently delivered to a substrate represent the complementary reactivity required for catalytic hydrogenation. Indeed, treatment of PhCH=NtBu with 2 (1 mol%) under H_2 (102 atm) in CH₂Cl₂ at room temperature resulted in quantitative reduction to the corresponding amine in 2 h. No phosphine was employed in this case, as the imine functioned as the base in the FLP activation.^{4f} Performing the reaction in C₆H₅Cl or toluene resulted in slightly diminished yields. This was attributed to the decreased solubility of 2 in these solvents. The ketimine N-(1-phenylethylidene)aniline, the aldimines Nbenzylidene-tert-butylamine and N-(m-methoxybenzylidene)tert-butylamine, and the enamines N-(1-cyclohexenyl)piperidine, N-(1-cyclopentenyl)piperidine, and 1,3,3-trimethyl-2-methyleneindoline were also reduced quantitatively in 2-4 h using 1-5 mol% catalyst (Table 1). The product amines were isolated in 79-94% yield. These reductions were generally faster and higher-yielding than those previously reported employing electrophilic borane catalysts.^{4a-g,5} In contrast, the N-heterocycle 8-methylquinoline was reduced by 2 in only 27% yield in C₆H₅Cl and not at all in CH₂Cl₂. This latter result stands in contrast to previously reported reductions^{4e} of this and related heterocycles using $B(C_6F_5)_3$ and H_2 .

This difference in reactivity led us to further explore the functional group tolerance and selectivity of catalyst **2**. To this end, a stoichiometric quantity of a surrogate containing a functional group was included in catalytic mixtures of the hydrogenation of *N*-benzylidene-*tert*-butylamine.^{4h} Using **2** (5)

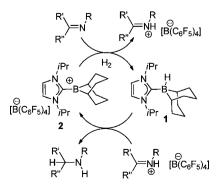
Tabl	le 1	. 1	Hyd	lrogenation	Catal	yzed	by	7 a	Borenium	Ion
------	------	-----	-----	-------------	-------	------	----	-----	----------	-----

	substrate		% 1 or	 amine 								
102 atm. H ₂ , r.t.												
entry	substrate	cat.(mol%)	t (h)	product	%yield ^d (isolated)							
1		1 a 1	4		0							
2	NtBu	2 ^b 1	2	NHtBu	100(79)							
3	Ph	2 ^a 1	2	Ph	71							
4		2 ° 1	2		30							
5	MeO	2 ^b 1	2	MeO	IH <i>t</i> Bu 100(88)							
6		2 ^b 5	4	<u>_</u> N- <u></u>	200 (85)							
7		2 ^b 5	4	n -	100 (94)							
8		2 ^b 5	4		60							
9		2 ^a 5	4		100 (94)							
10		2 ^b 5	4	\bigwedge	0							
11		2 ^a 5	4	N H	27							
12	NPh Ph	2 ^b 5	4	NHPh	100 (90)							

mol%) at room temperature in CH_2Cl_2 under H_2 (102 atm), *N*benzylidene-*tert*-butylamine was selectively reduced in the presence of fenchone, 4,4'-dimethylbenzophenone, 8-methylquinoline, 2-phenylpyridine, and ethyl-4-bromobenzoate. However, the catalytic reductions were inhibited in the presence of acetophenone, 2',4',6'-triisopropylacetophenone, and 2,2,2trifluoroacetophenone. In no case was hydrogenation of the functional-group-containing surrogate observed. These results demonstrate that the borenium cation-based FLP catalyst is significantly more functional group tolerant than metal-free reductions based on $B(C_6F_5)_3$.^{4h}

On the basis of the above observations, the mechanism of action operative in these hydrogenations is thought to involve heterolytic cleavage of H₂ by the 2/imine (or product amine)^{4f}-based FLP, generating 1 and an iminium $[B(C_6F_5)_4]^-$ salt (Scheme 2). This is consistent with the observation that the independent combination of 1 and imine gave no reaction. Subsequent hydride transfer from 1 affords the amine and regenerates 2 for further catalysis. In support of this mechanism, we note that the use of 1 in place of 2 under catalytic conditions gave no reduction. This is consistent with

Scheme 2. Proposed Catalytic Cycle for the Hydrogenation of Imines by 2



the inability of 1 to transfer hydride to the imine and demonstrates that initial iminium generation is essential. Moreover, this observation implies that the mechanism of H_2 activation does not involve hydride migration from B to the $C_{\rm NHC}$ of 1 to generate a neutral boron–nitrogen FLP, but it is consistent with a mechanism that necessitates the generation of a Lewis acidic borenium ion. The activation of H_2 proceeds slowly, while the reaction of 1 and the iminium salt [PhCH= NH*t*Bu][B(C₆F₅)₄] results in immediate hydride transfer. These preliminary data imply that H_2 activation is rate-determining, although a detailed mechanistic study is ongoing.

In summary, we have demonstrated that a borenium cation can be employed as a Lewis acid in an FLP to activate H_2 . This borenium cation, which is readily obtained from an air-stable precursor, is a new, highly active metal-free catalyst for the hydrogenation of imines and enamines at room temperature. Moreover, the borenium cation hydrogenation catalyst exhibits improved selectivity and functional group tolerance relative to existing FLP catalysts. The required Lewis acidity for hydrogen activation is derived from the cationic charge at boron rather than the incorporation of fluorinated substituents. This finding provides a new family of readily accessible Lewis acids for FLP chemistry and catalysis. Accordingly, systematic modifications of the borenium cation catalysts for chemo-, regio-, and stereoselectivity are currently under intense study.

ASSOCIATED CONTENT

S Supporting Information

Experimental and crystallographic data. This material is available free of charge via the Internet at http://pubs.acs.org.

AUTHOR INFORMATION

Corresponding Author

dstephan@chem.utoronto.ca

Notes

The authors declare no competing financial interest.

ACKNOWLEDGMENTS

D.W.S. gratefully acknowledges the financial support of NSERC of Canada and the award of a Canada Research Chair. J.M.F. is grateful for the support of an OGS Scholarship.

REFERENCES

(1) Vries, J. G. In *The Handbook of Homogeneous Hydrogenation*; Elsevier, C. J., Ed.; Wiley-VCH: Weinheim, Germany, 2007.

(2) (a) Russell, S. K.; Milsmann, C.; Lobkovsky, E.; Weyhermuller, T.; Chirik, P. J. Inorg. Chem. 2011, 50, 3159. (b) Sylvester, K. T.; Chirik, P. J. J. Am. Chem. Soc. 2009, 131, 8772. (c) Sylvester, K. T.; Chirik, P. J. J. Am. Chem. Soc. 2009, 131, 8772. (d) Trovitch, R. J.; Lobkovsky, E.; Chirik, P. J. J. Am. Chem. Soc. 2008, 130, 11631. (e) Trovitch, R. J.; Lobkovsky, E.; Bill, E.; Chirik, P. J. Organometallics 2008, 27, 1470. (f) Bart, S. C.; Bowman, A. C.; Lobkovsky, E.; Chirik, P. J. J. Am. Chem. Soc. 2007, 129, 7212. (g) Bart, S. C.; Lobkovsky, E.; Bill, E.; Chirik, P. J. J. Am. Chem. Soc. 2006, 128, 5302. (h) Bart, S. C.; Hawrelak, E. J.; Lobkovsky, E.; Chirik, P. J. Organometallics 2005, 24, 5518. (i) Lagaditis, P. O.; Lough, A. J.; Morris, R. H. J. Am. Chem. Soc. 2011, 133, 9662. (j) Mikhailine, A. A.; Morris, R. H. Inorg. Chem. 2010, 49, 11039. (k) Sui-Seng, C.; Haque, F. N.; Hadzovic, A.; Putz, A.-M.; Reuss, V.; Meyer, N.; Lough, A. J.; Zimmer-De Iuliis, M.; Morris, R. H. Inorg. Chem. 2009, 48, 735. (1) Wienhöfer, G.; Sorribes, I.; Boddien, A.; Westerhaus, F.; Junge, K.; Junge, H.; Llusar, R.; Beller, M. J. Am. Chem. Soc. 2011, 133, 12875. (m) Zhou, S.; Fleischer, S.; Junge, K.; Beller, M. Angew. Chem., Int. Ed. 2011, 50, 5120.

(3) Spielmann, J.; Buch, F.; Harder, S. Angew. Chem., Int. Ed. 2008, 47, 9434.

(4) (a) Stephan, D. W. Org. Biomol. Chem. 2012, 10, 5740.
(b) Heiden, Z. M.; Stephan, D. W. Chem. Commun. 2011, 47, 5729.
(c) Stephan, D. W.; Erker, G. Angew. Chem., Int. Ed. 2010, 49, 46.
(d) Stephan, D. W. Chem. Commun. 2010, 46, 8526. (e) Geier, S. J.; Chase, P. A.; Stephan, D. W. Chem. Commun. 2010, 46, 4884.
(f) Chase, P. A.; Jurca, T.; Stephan, D. W. Chem. Commun. 2008, 1701.
(g) Chase, P. A.; Welch, G. C.; Jurca, T.; Stephan, D. W. Angew. Chem., Int. Ed. 2007, 46, 8050. (h) Stephan, D. W.; Greenberg, S.; Graham, T. W.; Chase, P.; Hastie, J. J.; Geier, S. J.; Farrell, J. M.; Brown, C. C.; Heiden, Z. M.; Welch, G. C.; Ullrich, M. Inorg. Chem. 2011, 50, 12338.

(5) (a) Yang, X. H.; Fox, T.; Berke, H. Chem. Commun. 2011, 47, 2053. (b) Jiang, C. F.; Blacque, O.; Fox, T.; Berke, H. Dalton Trans. 2011, 40, 1091. (c) Schwendemann, S.; Tumay, T. A.; Axenov, K. V.; Peuser, I.; Kehr, G.; Fröhlich, R.; Erker, G. Organometallics 2010, 29, 1067. (d) Sumerin, V.; Schulz, F.; Nieger, M.; Atsumi, M.; Wang, C.; Leskela, M.; Pyykko, P.; Repo, T.; Rieger, B. J. Organomet. Chem. 2009, 694, 2654. (e) Rokob, T. A.; Hamza, A.; Stirling, A.; Papai, I. J. Am. Chem. Soc. 2009, 131, 2029. (f) Rokob, T. A.; Hamza, A.; Papai, I. J. Am. Chem. Soc. 2009, 131, 10701. (g) Axenov, K. V.; Kehr, G.; Fröhlich, R.; Erker, G. J. Am. Chem. Soc. 2009, 131, 3454. (h) Wang, H. D.; Fröhlich, R.; Kehr, G.; Erker, G. Chem. Commun. 2008, 5966. (i) Chen, D. J.; Klankermayer, J. Chem. Commun. 2008, 2130. (j) Chen, D. J.; Wang, Y. T.; Klankermayer, J. Angew. Chem., Int. Ed. 2010, 49, 9475.

(6) (a) De Vries, T. S.; Prokofjevs, A.; Vedejs, E. Chem. Rev. 2012, 112, 4246. (b) Koelle, P.; Nöth, H. Chem. Rev. 1985, 85, 399. (c) Piers, W. E.; Bourke, S. C.; Conroy, K. D. Angew. Chem., Int. Ed. 2005, 44, 5016.

(7) (a) De Vries, T. S.; Prokofjevs, A.; Harvey, J. N.; Vedejs, E. J. Am. Chem. Soc. 2009, 131, 14679. (b) De Vries, T. S.; Vedejs, E. Organometallics 2007, 26, 3079. (c) Vedejs, E.; Nguyen, T.; Powell, D. R.; Schrimpf, M. R. Chem. Commun. 1996, 2721. (d) Prokofjevs, A.; Vedejs, E. J. Am. Chem. Soc. 2011, 133, 20056. (e) Prokofjevs, A.; Kampf, J. W.; Vedejs, E. Angew. Chem., Int. Ed. 2011, 50, 2098. (f) Matsumoto, T.; Gabbai, F. P. Organometallics 2009, 28, 4252. (g) Matsumoto, T.; Gabbai, F. P. Organometallics 2009, 28, 4898. (h) Chiu, C. W.; Gabbai, F. P. Organometallics 2008, 27, 1657. (i) Bonnier, C.; Piers, W. E.; Parvez, M.; Sorensen, T. S. Chem. Commun. 2008, 4593. (j) Ghesner, I.; Piers, W. E.; Parvez, M.; McDonald, R. Chem. Commun. 2005, 2480. (k) Wood, T. K.; Piers, W. E.; Keay, B. A.; Parvez, M. Chem. Commun. 2009, 5147. (1) Solovyev, A.; Geib, S. J.; Lacôte, E.; Curran, D. P. Organometallics 2012, 31, 54. (m) McArthur, D.; Butts, C. P.; Lindsay, D. M. Chem. Commun. 2011, 47, 6650. (n) Solomon, S. A.; Del Grosso, A.; Clark, E. R.; Bagutski, V.; McDouall, J. J. W.; Ingleson, M. J. Organometallics 2012, 31, 1908. (o) Del Grosso, A.; Singleton, P. J.; Muryn, C. A.; Ingleson, M. J. Angew. Chem., Int. Ed. 2011, 50, 2102. (p) Del Grosso, A.; Helm, M. D.; Solomon, S. A.; Caras-Quintero, D.; Ingleson, M. J. Chem. Commun. 2011, 47, 12459. (q) Tsurumaki, E.; Hayashi, S.; Tham, F. S.; Reed, C. A.; Osuka, A. J. Am. Chem. Soc. 2011, 133, 11956. (r) Someya, C. I.; Inoue, S.; Prasang, C.; Irran, E.; Driess, M. Chem. Commun. 2011, 47, 6599. (s) Mansaray, H. B.; Rowe, A. D. L.; Phillips, N.; Niemeyer, J.; Kelly, M.; Addy, D. A.; Bates, J. I.; Aldridge, S. Chem. Commun. 2011, 47, 12295. (t) Ines, B.; Patil, M.; Carreras, J.; Goddard, R.; Thiel, W.; Alcarazo, M. Angew. Chem., Int. Ed. 2011, 50, 8400

- (8) Kaufmann, D. Chem. Ber./Recl. 1987, 120, 901.
- (9) Prokofjevs, A.; Boussonniere, A.; Li, L.; Bonin, H.; Lacôte, E.; Curran, D. P.; Vedejs, E. J. Am. Chem. Soc. **2012**, 51, 5958.
- (10) Corey, E. J. Angew. Chem., Int. Ed. 2009, 48, 2100.
- (11) Curran, D. P.; Solovyev, A.; Brahmi, M. M.; Fensterbank, L.; Malacria, M.; Lacôte, E. Angew. Chem., Int. Ed. **2011**, 50, 10294.

(12) (a) Horn, M.; Mayr, H.; Lacôte, E.; Merling, E.; Deaner, J.;
Wells, S.; McFadden, T.; Curran, D. P. Org. Lett. 2012, 14, 82.
(b) Lindsay, D. M.; McArthur, D. Chem. Commun. 2010, 46, 2474.

(13) Dureen, M. A.; Lough, A.; Gilbert, T. M.; Stephan, D. W. Chem. Commun. 2008, 4303.